Installation Instructions for Your Interior-Mounted Electronic Toll Collection Tag

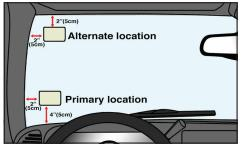
These instructions are for tags that are read by a reader system that is mounted overhead.

Do Not Present The Tag By Holding In Hand



• Tag will NOT work if not mounted on windshield.



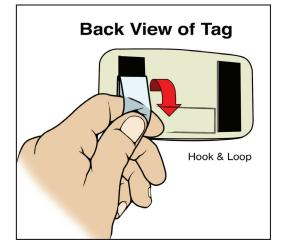


- Place on inside of windshield out of driver's line of sight.
- Best Location: 4 inches from bottom, 2 inches from left
- Alternate Location: If you have another tag or inspection sticker, place in upper left corner.

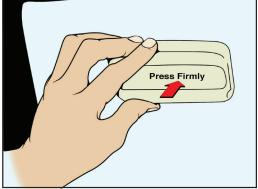


- Windshield should be at least 50°F (10°C).
- Use heater/defroster, if necessary.
- Clean and wipe windshield dry before installing tag.









• Enjoy your Electronic Toll Collection Tag, and drive safely!



© 2014 TransCore LP. All rights reserved. TRANSCORE is a registered trademark and is used under license. All other trademarks listed are the property of their respective owners. Contents are subject to change.

For more information call 800-923-4824 www.transcore.com

